

SQUARE Series

S725G.23

Motor Starter 7.00A-11.50A 1.5 Ton AC Screw-mounting type-Graphite Gray





5267.51.8 FE CO B P

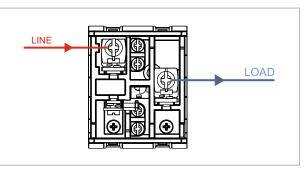
(6



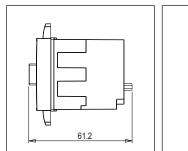
Code: Series: Family: Module Size: Colour: Mark: Rated supply voltage: Maximum resistive load: Dimensions: Weight:

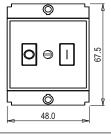
S725G .23 SQUARE Series Single Phase Motor Starters Two Module Graphite Gray Norisys 240V 7A~11.5A 48mm x 67.5mm x 61.2mm box 114.6g


Wiring Diagram:

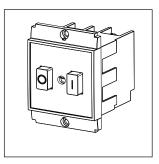


Drawings:









Installation:



Installation of the product should be carried out in compliance with the current regulations regarding the installation of electrical systems in the country where the product is installed.

The product should be installed by a trained professional following all . safety norms.

Keep away from water and wet surfaces. While mounting the product, hands should not be wet.