

### **SQUARE Series**

# S725C .23

Motor Starter 1.20A-2.00A 1/3 HP Pump Screw-mounting type-Graphite Gray







Code: S725C .23
Series: SQUARE Series

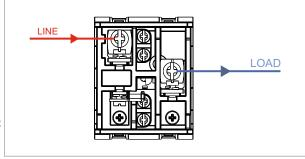
Family: Single Phase Motor Starters

Module Size: Two Module
Colour: Graphite Gray
Mark: Norisys
Rated supply voltage: 240V
Maximum resistive load: 1.2A~2.0A

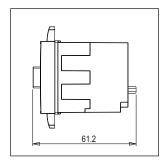
Dimensions: 48mm x 67.5mm x 61.2mm box

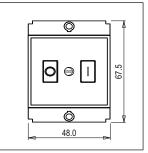
Weight: 114.6g

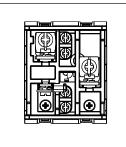
## Wiring Diagram:

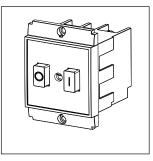


#### Drawings:









#### Installation:



Installation of the product should be carried out in compliance with the current regulations regarding the installation of electrical systems in the country where the product is installed.

The product should be installed by a trained professional following all safety norms.

Keep away from water and wet surfaces. While mounting the product, hands should not be wet.